

# 22-23 Climate Survey for Students

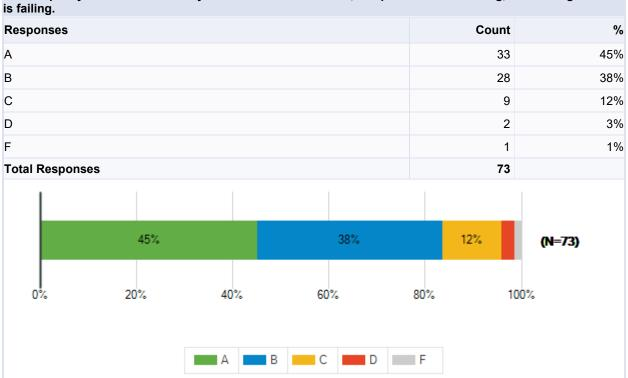
**Survey Results** 

#### **Hutchison Elementary**

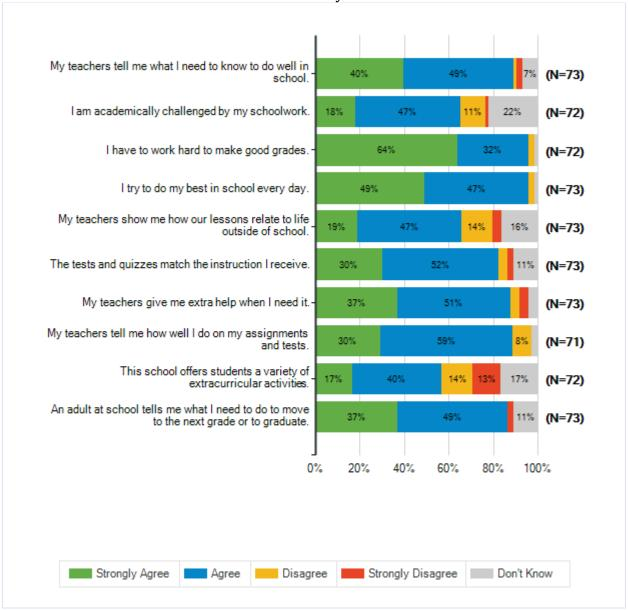
Lamar Consolidated ISD February 1 - March 21, 2023



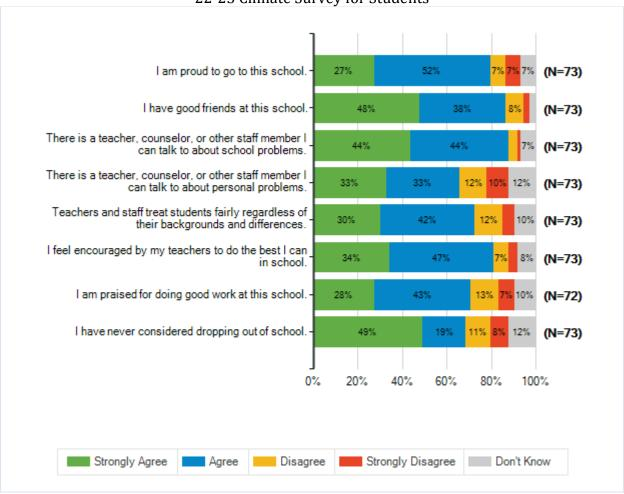
Students receive grades of A, B, C, D or F to report the quality of their work. What grade would you give the overall quality of the education at your school? On this scale, A represents outstanding, C is average and F is failing.



•••	ow strongly do you agree or d	_	000 0				
		Strongly Agree	Agree	Disagree	Strongly Disagree	Don't Know	Total Responses
	My teachers tell me what I	29	36	1	2	5	
(a)	need to know to do well in school.	40%	49%	1%	3%	7%	73
	Laws assets wiscelly about a word	13	34	8	1	16	
(b)	I am academically challenged by my schoolwork.	18%	47%	11%	1%	22%	72
	I have to work hard to make	46	23	2	0	1	
(c)	good grades.	64%	32%	3%	0%	1%	72
	I try to do my best in school	36	34	2	0	1	
(d)	every day.	49%	47%	3%	0%	1% 73	73
	My teachers show me how	14	34	10	3	12	
(e)	our lessons relate to life outside of school.	19%	47%	14%	4%	16%	73
	T	22	38	3	2	8	
(f)	The tests and quizzes match the instruction I receive.	30%	52%	4%	3%	11%	73
	Markanakananin	27	37	3	3	3	
(g)	My teachers give me extra help when I need it.	37%	51%	4%	4%	4%	73
	My teachers tell me how well	21	42	6	0	2	
(h)	I do on my assignments and tests.	30%	59%	8%	0%	3%	71
	This school offers students a	12	29	10	9	12	
(i)	variety of extracurricular activities.	17%	40%	14%	13%	17%	72
	An adult at school tells me	27	36	0	2	8	
(j)	what I need to do to move to the next grade or to graduate.	37%	49%	0%	3%	11%	73



&n	nbsp						
Но	ow strongly do you agree or d	lisagree wit	h each of th	e following st	atements?		
		Strongly Agree	Agree	Disagree	Strongly Disagree	Don't Know	Total Responses
	I am proud to go to this	20	38	5	5	5	
(a)	school.	27%	52%	7%	7%	7%	73
	I have good friends at this	35	28	6	2	2	
(b)	school.	48%	38%	8%	3%	3%	73
	There is a teacher, counselor,	32	32	3	1	5	
(c)	or other staff member I can talk to about school problems.	44%	44%	4%	1%	7%	73
	There is a teacher, counselor,	24	24	9	7	9	
(d)	or other staff member I can talk to about personal problems.	33%	33%	12%	10%	12%	73
	Teachers and staff treat	22	31	9	4	7	
(e)	students fairly regardless of their backgrounds and differences.	30%	42%	12%	5%	10%	73
	I feel encouraged by my	25	34	5	3	6	
(f)	teachers to do the best I can in school.	34%	47%	7%	4%	8%	73
		20	31	9	5	7	
(g)	I am praised for doing good work at this school.	28%	43%	13%	7%	10%	72
	I have pover equal are d	36	14	8	6	9	
(h)	I have never considered dropping out of school.	49%	19%	11%	8%	12%	73

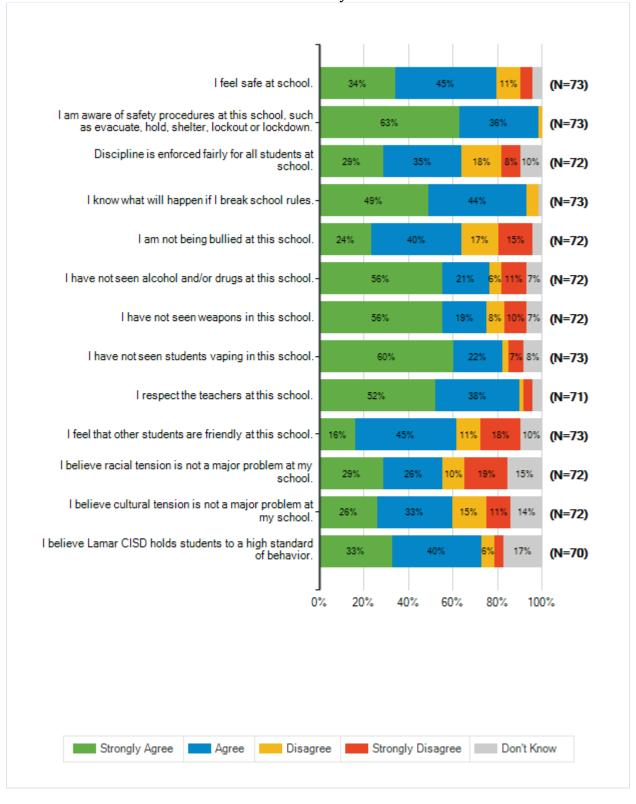


п	w strongly do you agree or d	isagree witi	n eacn of the	e following st	atements?		
	S, , s	Strongly Agree	Agree	Disagree	Strongly Disagree	Don't Know	Total Response
	I receive support that	13	32	3	5	18	
a)	addresses my individual needs.	18%	45%	4%	7%	25%	71
	I receive the support I need to	24	34	4	2	6	
b)	prepare for the next grade level/life after high school.	34%	49%	6%	3%	9%	70
		19	41	6	0	6	
c)	My teacher(s) is/are available when needed.	26%	57%	8%	0%	8%	72
		12	27	18	4	11	
d)	I adapt to changes easily.	17%	38%	25%	6%	15%	72
		15	24	17	10	6	
e)	I handle frustrations well.	21%	33%	24%	14%	8%	72
	I can complete all my	12	31	16	3	8	
f)	assignments in a timely manner.	17%	44%	23%	4%	11%	70
	I receive support that addres		for the next	18%	45% 7		(N=71) (N=70)
	My teacher(s) is/are			26%	57%	8% 8% (	N=72)
	I	adapt to char	nges easily	17% 38	% 25%	6% 15% <b>(</b>	(N=72)
		l handle frustr	ations well	21% 33	3% 24%	14% 8% (	N=72)
	I can complete all my assignr	ments in a tim	ely manner	17%	14% 2	11% (	(N=70)
			0%	20%	40% 60%	80% 100%	
	Strongly Agree	Agree	Disagre	Strong	gly Disagree	Don't Knov	v

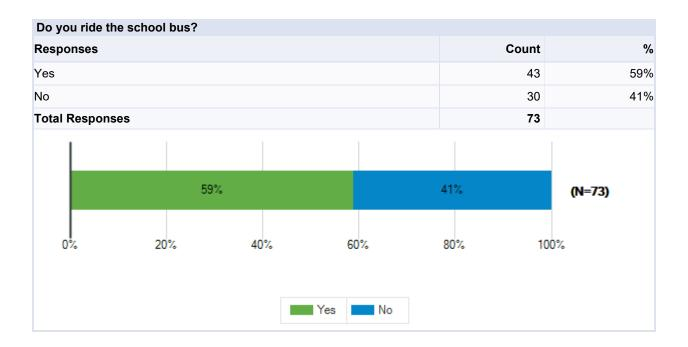
&r	nbsp						
Нс	ow strongly do you agree or d	lisagree with	each of the	following sta	tements?		
		Strongly Agree	Agree	Disagree	Strongly Disagree	Don't Know	Total Responses
	A principal, teacher, guidance counselor, or college &	0	0	0	0	0	
(a)	career facilitator has given me advice on how to apply for scholarships.	0%	0%	0%	0%	0%	0
	A principal, teacher, guidance counselor, or college & career facilitator has given	0	0	0	0	0	
(b)		0%	0%	0%	0%	0%	0
	A principal, teacher, guidance counselor, or college &	0	0	0	0	0	
(c)	career facilitator has explored post-high school career and education paths with me.	0%	0%	0%	0%	0%	0
	TI	here were n	o response	es to this qu	estion.		

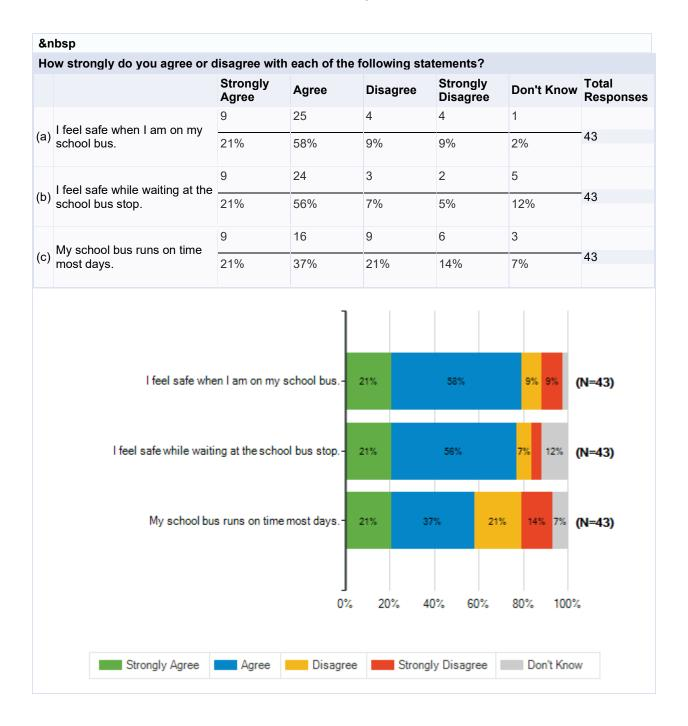
	w strongly do you agree or d	_	ii eacii oi tiit	s lollowing s				<b>T</b> . ( . )
		Strongly Agree	Agree	Disagree	Strongly Disagree		't Know	Total Responses
	My parents/guardians ask me	40	24	5	3	1		
a)	about my day at school.	55%	33%	7%	4%	1%		73
	My parents/guardians	12	30	21	7	3		
၁)	participate in school activities with me.	16%	41%	29%	10%	4%		73
	My parents/guardians	24	25	5	6	13		
c)	communicate with my teachers about how I am doing in school.	33%	34%	7%	8%	18%		73
	My parents/guardians or	39	25	4	4	1		
(b	other family members help me with my homework if I ask.	53%	34%	5%	5%	1%		73
	M							
	My parents/guardians ask me	e about my da	y at school.	55%		33%	7% (	N=73)
			ol activities					N=73)
	My parents/guardians ask me My parents/guardians parti				11%	33%		N=73) N=73)
	My parents/guardians parti	cipate in scho	ol activities with me.		34%		10%	•
	My parents/guardians partion  My parents/guardians commabout I  My parents/guardians or other	cipate in scho nunicate with r how I am doin	ol activities with me. ny teachers g in school. ers help me	16%		29%	10% (	N=73)
	My parents/guardians partion  My parents/guardians commabout I  My parents/guardians or other	cipate in scho nunicate with r how I am doin family memb	ol activities with me. ny teachers g in school. ers help me	33%		29%	10% (	N=73) N=73)
	My parents/guardians partion  My parents/guardians commabout I  My parents/guardians or other	cipate in scho nunicate with r how I am doin family memb	ol activities with me. ny teachers g in school. ers help me	33% 53%		29% 7% 8%	10% (	N=73) N=73) N=73)

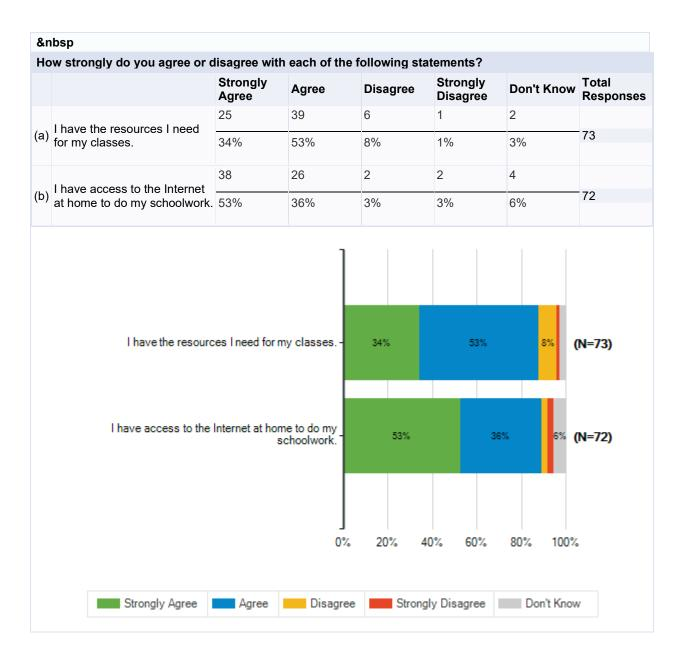
	bsp		hh -f 4h	a fallavilaa at	-1		
но	w strongly do you agree or di	Strongly Agree	Agree	Disagree	Strongly Disagree	Don't Know	Total Responses
		25	33	8	4	3	-
(a)	I feel safe at school.	34%	45%	11%	5%	4%	73
	I am aware of safety procedures at this school,	46	26	1	0	0	
(b)	such as evacuate, hold, shelter, lockout or lockdown.	63%	36%	1%	0%	0%	73
		21	25	13	6	7	
(c)	Discipline is enforced fairly for all students at school.	29%	35%	18%	8%	10%	72
	I leave what will be a second if I	36	32	4	0	1	
(d)	I know what will happen if I break school rules.	49%	44%	5%	0%	1%	73
	Lam not being bullied at this	17	29	12	11	3	
(e)	I am not being bullied at this school.	24%	40%	17%	15%	4%	72
	I have not seen alcohol	40	15	4	8	5	
(f)	I have not seen alcohol and/or drugs at this school.	56%	21%	6%	11%	7%	72
	I have not seen weapons in	40	14	6	7	5	
(g)	this school.	56%	19%	8%	10%	7%	72
	I have not seen students	44	16	2	5	6	
(h)	vaping in this school.	60%	22%	3%	7%	8%	73
	I respect the teachers at this	37	27	1	3	3	
(i)	school.	52%	38%	1%	4%	4%	71
		12	33	8	13	7	
(j)	I feel that other students are friendly at this school.	16%	45%	11%	18%	10%	73
	I believe racial tension is not	21	19	7	14	11	
(k)	a major problem at my school.	29%	26%	10%	19%	15%	72
	I believe cultural tension is	19	24	11	8	10	
(I)	not a major problem at my school.	26%	33%	15%	11%	14%	72
	I believe Lamar CISD holds	23	28	4	3	12	
(m)	students to a high standard of behavior.	33%	40%	6%	4%	17%	70

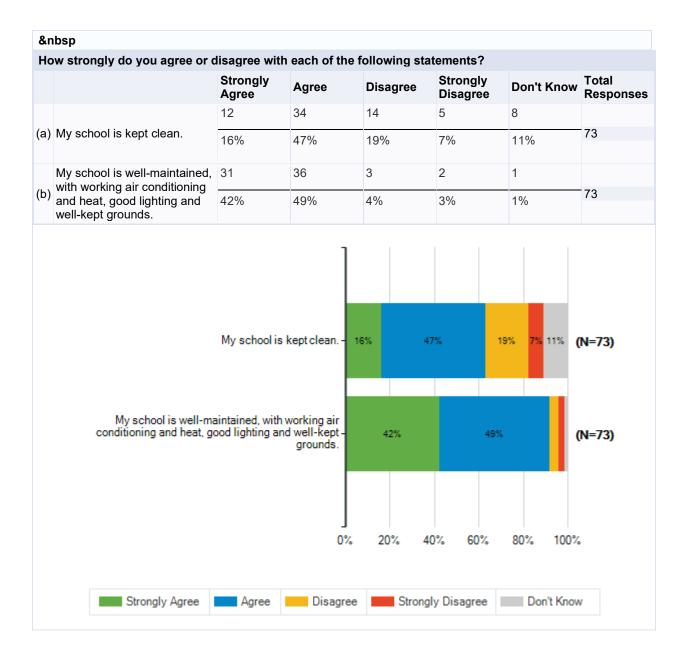


	llying	04			04		T-4-1
		Strongly Agree	Agree	Disagree	Strongly Disagree	Don't Know	Total Responses
	If I tell a teacher or other adult that someone is bullying me,	28	31	7	4	2	
a)	that person will do something to help.	39%	43%	10%	6%	3%	72
	Students here make it clear	11	19	17	17	8	
b)	that bullying is not tolerated.	15%	26%	24%	24%	11%	72
	T	41	23	1	3	4	
c)	Teachers here make it clear that bullying is not tolerated.	57%	32%	1%	4%	6%	72
	If I tell a teacher or ot bullying me, that person v			39%	43%	10% 6% (	N=72)
		will do sometl	ning to help.	39% 15% 26%			N=72) N=72)
	bullying me, that person t	will do sometl	ning to help. This is not tolerated.		24%	24% 11% (	•
	bullying me, that person v Students here make it	will do sometl	llying is not tolerated.	15% 26%	24%	24% 11% (	N=72)
	bullying me, that person v Students here make it	will do sometl	llying is not tolerated.	15% 26% 57%	24%	24% 11% (	N=72) N=72)



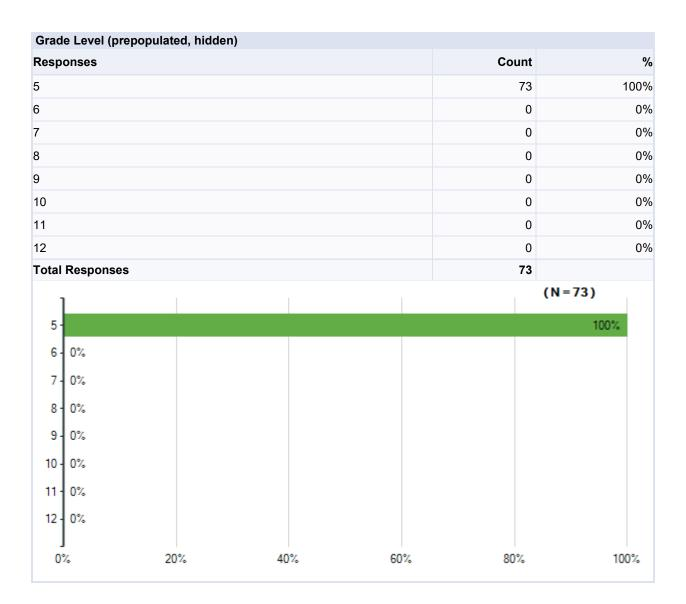


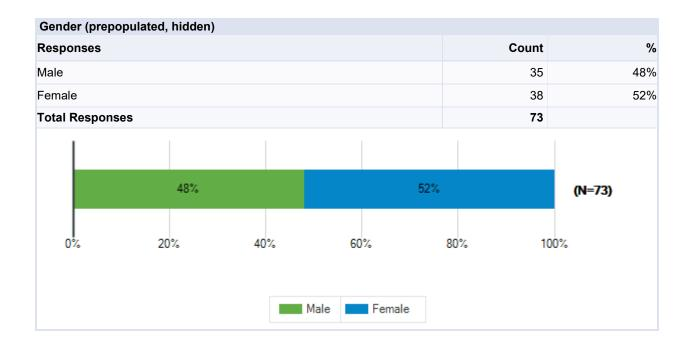


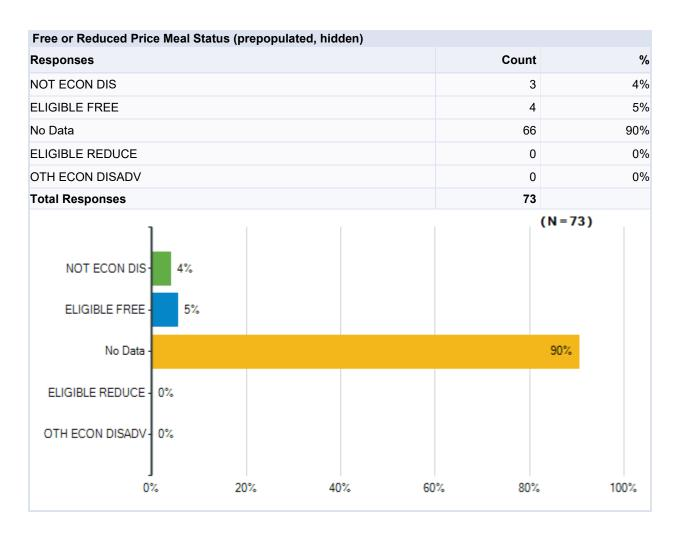


#### **Overall Perceptions of Equity** Thinking about Lamar CISD, how strongly do you agree or disagree with each of the following statements? **Strongly** Strongly **Total** Agree Disagree **Don't Know** Agree Disagree Responses 30 2 23 17 1 All students have equitable (a) access and opportunity to 73 41% 3% 32% 1% 23% succeed. 2 17 29 0 25 The district distributes (b) resources equitably to all 73 23% 40% 3% 0% 34% schools in the district. The campus equitably 23 23 1 1 24 represents students and (c) families of diverse 72 32% 32% 1% 1% 33% backgrounds. 10 24 1 36 1 (d) Curriculum materials are culturally diverse. 72 14% 33% 1% 1% 50% All students have equitable access and opportunity to 41% 23% (N=73)succeed. The district distributes resources equitably to all 23% 40% 34% (N=73)schools in the district. The campus equitably represents students and families 32% 33% (N=72)of diverse backgrounds. Curriculum materials are culturally diverse. - 14% 50% (N=72)0% 20% 40% 60% 80% 100% Strongly Agree Agree Disagree Strongly Disagree Don't Know

#### **Culture and Climate** Thinking about your school, how strongly do you agree or disagree with each of the following statements? Strongly Strongly Total Agree Disagree **Don't Know** Agree Disagree Responses 37 29 1 1 4 School leaders and staff at (a) my school are welcoming to 72 51% 40% 1% 1% 6% families of all cultures. School leaders and staff at 27 26 2 1 15 my school are welcoming to 71 families of all economic 38% 37% 3% 1% 21% backgrounds. School leaders and staff at 40 20 1 1 10 my school are welcoming to (c) families of all 72 1% 1% 14% 56% 28% races/ethnicities. 37 24 2 0 8 School leaders and staff at (d) my school are welcoming to 71 52% 34% 3% 0% 11% families of all religions. 2 School leaders and staff at 34 25 1 10 my school are welcoming to families who speak 72 47% 35% 1% 3% 14% languages other than English. School leaders and staff at my school are welcoming to 51% (N=72)families of all cultures. School leaders and staff at my school are welcoming to 38% (N=71)families of all economic backgrounds. School leaders and staff at my school are welcoming to 56% 14% 28% (N=72)families of all races/ethnicities. School leaders and staff at my school are welcoming to 52% 34% 11% (N=71)families of all religions. School leaders and staff at my school are welcoming to 47% 35% (N=72)families who speak languages other than English. 0% 20% 40% 60% 80% 100% Strongly Agree Agree Disagree Strongly Disagree



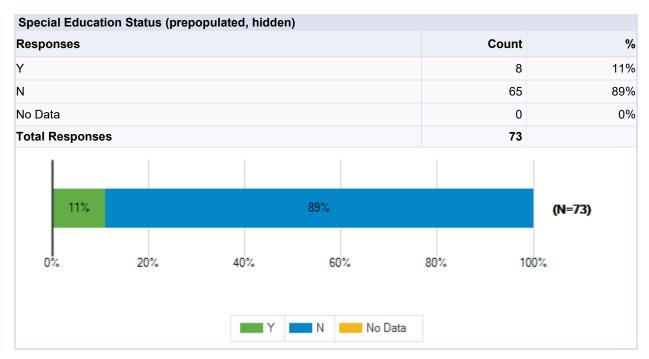


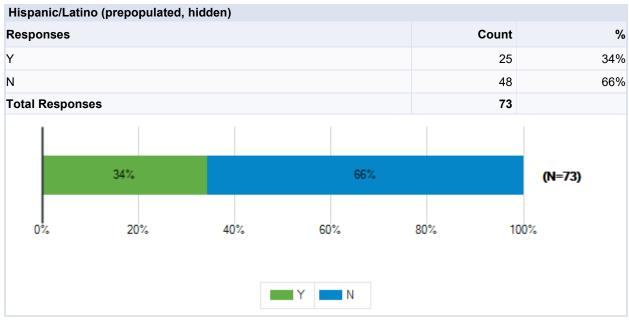


Language Spoken at Home(prepopulated, hidden)	Count	%
Responses		
AFRIKAANS	0	0%
AKAN	0	0%
ALBANIAN, TOSK	0	0%
AMHARIC	1	1%
ARABIC	1	1%
BALINESE	0	0%
BENGALI	0	0%
BOSNIAN	0	0%
BURMESE	0	0%
CAMBODIAN	0	0%
CANTONESE	0	0%
CEBUANO	0	0%
CHAOCHOW/TEOCHIU	0	0%
CHINESE	0	0%
CROATIAN	0	0%
CROW	0	0%
CZECH	0	0%
EFIK	0	0%
ENGLISH	54	74%
ESKIMO	0	0%
ESTONIAN	0	0%
ETHIOPIC	0	0%
EWE	0	0%
FARSI	1	1%
FINNISH	0	0%
FRENCH	0	0%
FUKIEN/HOKKIEN	0	0%
GERMAN	0	0%
GUJARATI	0	0%
HAINANESE	0	0%
HAITIAN-CREOLE	0	0%
HAKKA	0	0%
HAUSA	0	0%
HEBREW	0	0%
HINDI	0	0%
HUNGARIAN	0	0%
IBO/IGBO	1	1%
ILONGGO	0	0%

INDONESIAN	0	0%
ITALIAN	0	0%
JAPANESE	0	0%
KACHE	0	0%
KONKANI	0	0%
KOREAN	0	0%
KRIO	0	0%
KURDISH	1	1%
LAOTIAN	0	0%
LINGALA	0	0%
LITHUANIAN	0	0%
LUGANDA	0	0%
MALAY	0	0%
MALAYALAM	0	0%
MANDARIN	1	1%
MANDE	0	0%
MARATHI	0	0%
NATIVE AMERICAN LANGUAGES	0	0%
NEPALI	0	0%
NORWEGIAN	0	0%
No Data	0	0%
ORIYA	0	0%
OTHER LANGUAGES	0	0%
PANJABI	0	0%
PASHTO	0	0%
PILIPINO	0	0%
POLISH	0	0%
PORTUGUESE	0	0%
RUSSIAN	0	0%
SAMOAN	0	0%
SERBIAN	0	0%
SHANGHAI	0	0%
SHONA	0	0%
SIKKIMESE	0	0%
SINDHI	0	0%
SINHALESE	0	0%
SOMALI	0	0%
SOTHO	0	0%
SPANISH	7	10%
SWAHILI	0	0%
SWEDISH	0	0%

TAIWANESE/FORMOSAN/MIN NAN	0	0%
TAMIL	0	0%
TELUGU	0	0%
THAI	0	0%
TIBETAN	0	0%
TIGRINYA	0	0%
TIWA	0	0%
TURKISH	0	0%
UKRAINIAN	0	0%
URDU	2	3%
VIETNAMESE	4	5%
YORUBA	0	0%
Total Responses	73	





esponses /hite sian	Count 31	42%
	31	42%
sian		
	14	19%
merican Indian or Alaskan Native	1	1%
lack or African American	26	36%
ative Hawaiian or Other Pacific Islander	1	1%
otal Responses	73	
Asian - 19%  American Indian or Alaskan Native - 1%  Black or African American - 36%  Native Hawaiian or Other Pacific Islander - 1%		(N = 73)

